EXPERIENCE THE BEST ON YOUR NEXT VACATION































CALL 1-888-283-6374. CONTACT YOUR TRAVEL ADVISOR. VISIT CELEBRITY.COM



CEGSER20



Introducing Celebrity Edge® Series




Celebrity EDGE WAS JUST THE BEGINNING, NOW WE'RE TAKING REVOLUTIONARY TO NEW HEIGHTS

Celebrity Edge® was designed to create a closer connection between you, the sea, and the world beyond—blurring the lines between inside and out. The result was so extraordinary, Celebrity Edge was recognized as one of the world's greatest places by *Time* magazine. That same industry-changing experience can be found on all of our Edge® Series ships—the newest Celebrity ApexSM and on our next incredible feat, Celebrity BeyondSM. Every element on these ships has been taken to the edge of possibilities. Higher ceilings. Airier venues. Flowing architecture so every deck, every experience, is seamlessly connected. From the mind-blowing Eden to the sea's only Magic Carpet®, each Edge Series ship leaves traditional thinking in its wake.








Our obsession with design is stunningly obvious

At Celebrity, we believe in the power of creative collaboration. That's why, for our Edge® Series ships, we brought together a world-class team of architects, interior designers, stylists, and landscape artists to create some of the most inspiring places at sea. Spaces were turned into experiences. One venue connected to the next with a seamless flow so that the entire ship becomes a work of art. In fact, every detail has been studied, curated, and created to deliver high design on the high seas.



THE EDGE SERIES **DESIGN DREAM TEAM**

The team of A-list designers, architects, and artists came together to create an experience at sea like no other. Their combined efforts across our ships resulted in a





TOM WRIGHT OF WKK OUTDOOR PUBLIC SPACES

World-renowned for his striking creations like the Burj Al Arab Hotel in Dubai, Tom Wright was the clear choice to lead the charge on designing open decks and the distinct exterior profile. Tom states, "In the port or at sea, Celebrity ApexSM stands out with its forward-thinking, transformational modern design."



PATRICIA URQUIOLA ARCHITECT/DESIGNER

Patricia studied architecture at the world-renowned Madrid Polytechnic and Milan Polytechnic. Her talents have earned her a long list of international honors and awards, and many of her designs are displayed in some of the most prestigious museums in the world. She created the stunning interiors of Eden and of one of our main dining venues, Cyprus Restaurant.





SCOTT BUTLER, AIA ARCHITECTURAL DESIGN FOR EDEN

Scott and Wilson Butler Architects have been a design partner with Celebrity Cruises[®] since the outset of the Millennium[®] Series ships. Scott and his firm were also Master Planners in the Solstice® Series ships, designing iconic spaces, including the Grand Foyer, the Panoramic Lifts, the Shopping Arcade, and more. Scott's success is the result of his collaborative style and the collaborative tools that he's developed.

JOUIN MANKU LEAD DESIGN TEAM FOR THE GRAND PLAZA

Duality, singular, multicultural, ambitious, neither architects nor designers: Patrick Jouin and Sanjit Manku have invented a trade at the crossroads where industrial production meets the long tradition of craftmanship. In combining their experiences and concordant conceptual/experimental approaches, they recognized the opportunity for a dynamic collaboration that would break down the boundaries between object, interior, and structure.

Introducing THE RETREAT®





All Suites. All Exclusive. All Included.

First introduced on board Celebrity Edge®, The Retreat® is the ultimate modern luxury experience. The Retreat is more than a destination, it's the perfect fusion of stunning suites, your own private restaurant, and an exclusive lounge and sundeck that are like a private escape within your escape. We've thought of every amenity you could wish for (and some you haven't even thought of) as your dedicated team of butlers, attendants, and concierges ensure you never have to lift a finger while traveling the world. You can experience The Retreat on the Edge Series ships—and across the entire fleet following the completion of our \$500 million dollar modernization, The Celebrity Revolution®.



As a guest of The Retreat, we're with you from the moment you book to the moment you get back home. Your concierge team will book your vacation and help you plan every experience. On board, your dedicated Retreat Concierge can arrange everything you need, including Private Journeys tours, dining reservations, and spa appointments.



All EXCLUSIVE. ALL INCLUDED.

V luminae

Exclusive to guests of The Retreat®—and open for breakfast, lunch, and dinner—this private restaurant features a boldly elegant design as distinctive as its cuisine. Crafted by our Michelin-starred chef, the modern, eclectic cuisine served here is not available anywhere else on board—and includes signature dishes from our Global Culinary Ambassador, Chef Daniel Boulud. For us, teaming up with world-renowned Chef Boulud is a recipe for even more culinary success.





This exclusive lounge is available 24/7, and inside, you'll discover a warm and inviting space—perfect for relaxing. Enjoy complimentary beverages and gourmet bites. And, a dedicated concierge can make any arrangements you need—on board or off.



The Retreat Sundeck is a luxurious outdoor area that rivals any high-end resort. An exclusive pool, plush furniture, a relaxing hot tub, and dedicated attendants serving cocktails and chilled towels, makes it easy to unwind.

-Edge Vil -Iconic Suite[®], exclusive to our Edge[®] Series ships Penthouse Suite







Every stunning suite of The Retreat® surrounds you in modern luxury style with expansive, stunningly designed spaces that feature floor-to-ceiling sliding doors and windows. You'll find everything you need to relax in total comfort, including:

- Personalized butler service
- Dedicated Retreat Concierge
- 24-hour complimentary room service with a premium menu
- Welcome bottle of champagne
- Priority check-in, departure, and port tendering/boarding
- Reserved theater seating on Evening Chic nights
- Exclusive eXhale[™] bedding and Cashmere Mattresses
- Plush Frette robes, towels, and slippers
- Complimentary in-suite specialty coffees

Plus, the first two guests in every suite will each enjoy four newly added amenities:

- Premium Beverage Package
- Unlimited internet
- Prepaid gratuities
- Onboard credit

Our suite collection includes the Penthouse Suites, Royal Suites, Celebrity Suites, and Sky Suites. Plus, we've introduced two exclusive Edge® Series additions, the Iconic Suites and Edge Villas.




Concierge Class and AquaClass[®] are so much more than staterooms, they're experiences that redefine world-class accommodations.

CONCIERGE CLASS

Little details make a world of difference. From Priority Check-in to the moment you head back home, we'll assist you to make sure every moment is perfect. Our meticulously designed Concierge Class is not just a room, it's an experience in extraordinary service.

SERVICES & AMENITIES FOR ALL CONCIERGE CLASS GUESTS

- Dedicated concierge service
- Concierge Class welcome luncheon
- Exclusive destination seminar
- Luxurious amenities
- Priority check-in



AQUACLASS

Our AquaClass staterooms are infused with luxurious spa elements that make them the perfect sanctuary for focusing on wellness and relaxation. Unwind with complimentary, unlimited access to the SEA Thermal Suite, featuring the hammam—just one of eight distinctive experiences in The Spa. Enjoy a personalized regimen of treatments arranged by the spa concierge. Savor clean cuisine in the exclusive restaurant, Blu.

SERVICES & AMENITIES FOR ALL AQUACLASS GUESTS

- Unlimited access to the SEA Thermal Suite
- Exclusive restaurant—Blu
- Personal Spa Concierge
- Luxurious amenities




We deliver a diverse and authentic culinary journey on board our ships by turning our focus to the destinations we visit. Here, we find creative inspiration and the local ingredients for the visionary recipes our Michelin-starred chef, Cornelius Gallagher, creates. We're also introducing our Chef's Table[†] by Daniel Boulud, complete with a private galley tour and five-course dining experience available to everyone.

MAIN DINING EXPERIENCE

We've redesigned the main dining experience to include not one, but four complimentary main restaurants—each with a distinctive design and ambience inspired by a specific region of the world. And we're introducing delicious new menus and signature dishes at each venue.

COSMOPOLITAN RESTAURANT TUSCAN RESTAURANT CYPRUS RESTAURANT NORMANDIE RESTAURANT

[†]Additional charges apply.



29 Distinct food and beverage experiences

> <u>Complimentary</u> main restaurants


Exclusive restaurants: 1 for The Retreat® 1 for AquaClass®

> Specialty restaurants

Complimentary casual dining venues

> 12 Bars and lounges

mersive cu Le Petit Chef



SPECIALTY DINING

To truly open the world—and palates—of our savvy travelers even more, we designed exciting specialty restaurants found nowhere else at sea. From a dining experience at Eden Restaurant that will excite every sense to cuisine at Fine Cut Steakhouse that offers up a sizzle—there's something delectable on board for everyone.

FINE CUT STEAKHOUSE LE GRAND BISTRO LE PETIT CHEF™ RAW ON 5 **ROOFTOP GARDEN GRILL** EDEN RESTAURANT MAGIC CARPET®

COMPLIMENTARY CASUAL **DINING VENUES**

We've extended the complimentary dining selection so that you can enjoy casual culinary bites anytime you please. From hearty fare at Mast Grill to healthy options at The Spa Café and Juice Bar, there's something for everyone-morning, noon, and night.

OCEANVIEW CAFÉ THE SPA CAFÉ AND JUICE BAR EDEN CAFÉ MAST GRILL



There's so much to say about the new experiences aboard our Edge® Series ships, but we haven't forgotten some of the tried-and-true popular favorites—including Café al Bacio, the Pool Bar, the Martini Bar, and the ever-popular Sunset Bar. They're all here, waiting to serve up hand-crafted cocktails and ice-cold craft brews or healthy snacks and juices you need to replenish after a day at the spa or pool. Awaken your senses at Eden Bar with immersive experiences, ever-changing activities, and creative artisanal cocktails. Or kick back at Craft Social Bar, the new spot aboard Celebrity ApexSM offering a fun, casual atmosphere and a vast selection of craft beers, wines, and cocktails poured by our Cicerone certified servers.

BARS

NEW Craft Social Bar* The Casino Bar* The Martini Bar Eden Bar The Retreat Pool Bar Sunset Bar The Pool Bar Il Secondo Bacio The Theatre Bar

LOUNGES

The Retreat Lounge Café Al Bacio The Club Magic Carpet®


* Craft Social Bar is only on Celebrity ApexSM and The Casino Bar is only on Celebrity Edge®.





The Spa introduces an array of innovative new firsts in beauty, fitness, and wellness. That includes our expanded Fitness Center, offering cutting-edge new programs like the first F45 classes at sea, as well as our enhanced Kérastase® Institute. We're also the first cruise line to offer Peloton® high-tech stationary bikes. And, our new Women in Wellness program features leading wellness influencers focusing on the emotional, physical, and spiritual needs of today's modern traveler. Plus, you'll discover new state-of-the-art treatment tables, like our lyashi Dome. Choose from more than 120 rejuvenating spa treatments, and unwind in our luxurious, nature-infused SEA Thermal Suite.





S (the) O

SEA THERMAL SUITE

An evolution of our popular Persian Garden, The SEA Thermal Suite includes eight distinctive therapeutic experiences, all inspired by nature. The Hammam is our modern take on the traditional Turkish bath. Relax and take a deep healing breath in the Salt Room. Soothe your senses in the Steam Room as toxins melt away from your body. Step into the massaging Rainfall Water Therapy Room. Relax in the Infrared Sauna Room, as warm air relieves stress. Meditate in our luminous Crystalarium, as healing energy exudes from the natural stone walls and amethyst crystal. And experience panoramic sea views in the Float Room, cocooned in floating basket chairs, or reclining on heated tile loungers. Come experience everything you'd expect on a ships designed to create a greater connection between you, the sea, and the world beyond. It's truly ahhh-mazing.



We've designed every public space with entertainment in mind, from The Theatre and its 110-foot wide screen to the enchanting Rooftop Garden. Our lineup of unforgettable shows, live music, exciting casinos, and nightlife make this a vacation worth a standing ovation.

EDEN

The iconic Eden is a transformative experience unlike anything else at sea—or even on land. By day, discover an array of all-new activities where you can chill, learn, play and create. By night, Eden is an ever-evolving experience that transforms throughout your vacation offering events designed to awaken your sense of wonder in unique and exciting ways.

THE THEATRE

With a perfect view from any seat, The Theatre introduces our most technologically advanced theater yet—the perfect home for the groundbreaking new productions you'll experience here. A new 20-foot-tall 4K LED screen comprised of 17 million pixels curves 110 feet around the stage to immerse you like never before. A translucent, 360-degree circular scrim features eight 21K laser projectors for wrap-around imagery and effects. And setting the stage for one of the most dynamic new productions at sea, there's a one-ton, 17.5-foot-tall Tree of Life that boasts 3,300 LED leaves.* * Only featured on Celebrity ApexSM



THE CLUB

Gathering space by day and a place of wild discovery by night—this transformative venue will have you coming back for more. Experience everything from gaming and live DJ performances to new evening productions that will entertain you long past your bedtime.

CAMP AT SEA

The first and only fully customizable Camp at Sea program makes every sailing a brand new experience for young seafaring travelers of all ages. By partnering with leading brands and companies, including Frost Science Museum, Xbox, and Fat Brain Toys®, we've created four fun-filled categories of interest—Art, Recreation, Culinary, and S.T.E.M.—to offer more than 500 entertaining and engaging activities overall.

Choose between two INCREDIBLE CORNERS OF THE WORLD

See the Old World from a new perspective-or find your own corner of the Caribbean on board one of our stunning Edge® Series Ships. Whether you want to soak up the Caribbean sun or discover Europe's stunning coast—we'll help you do it in style.





ike in epic sunsets





Chart a new course in legendary places



Discover two REVOLUTIONARY FEATS

Celebrity Edge[®] & Celebrity ApexSM by the numbers

TONNAGE: 129,500 | LENGTH: 1,004 FEET | BEAM: 128 FEET | DRAUGHT: 27 FEET CRUISING SPEED: 32.8 KNOTS | GUEST DECKS 14 | TOTAL STATEROOMS: 1,467 VERANDAS: 81% | OCEAN VIEW: 10% | INSIDE: 9% | DESIGNED ENTIRELY IN 3-D

Godmother: Malala Yousafzai

CELEBRITY APEX Inaugural Year: 2020 Godmother: Reshma Saujani

- Sunset Bar
- Eden Restaurant / Eden Café & Bar
- 3 Oceanview Café 4 The Rooftop Garden
- & Rooftop Garden Grill Restaurant 5 Cyprus Restaurant
- 6 Tuscan Restaurant
- 7 Blu Restaurant
- 8 Cosmopolitan Restaurant
- 9 Normandie Restaurant
- 10 The Basement 11 Edge Launches

 - 12 Boutique Shops
 - 13 The Casino
 - 14 Magic Carpet[®]15 Cabanas

 - 16 Main Pool
 - 17 Martini Glass Hot Tubs

18 Destination Gateway

Celebrity Cruises

- 19 Raw on 5 20 Café Al Bacio
- 21 Grand Plaza & Martini Bar
- 22 Fine Cut Steakhouse
- 23 Le Grand Bistro
- 24 Resort Deck
- 25 Jogging Track
- 26 Photo Gallery & Photo Studio
- Celebrity iLounge 27
- 28 Future Cruise Vacations
- 29 Art Gallery 30 The Club
- 31 The Meeting Place

34 The Retreat[®] Lounge 35 Edge Villa

EDGE

- 36 Celebrity Suite
 - 37 The Spa & The Thermal Suite
 - 38 Camp at Sea
 - 39 The Retreat[®] Sundeck

40 Luminae Restaurant at The Retreat®

18

- 41 The Fitness Center
- 42 Royal Suite43 Iconic Suite
- 44 The Theatre

32 Solarium

33 Penthouse Suite

45 Parabolic UltrabowSM

C SHIP DESIGNED TO LEAVE THE FUTURE BEHIND

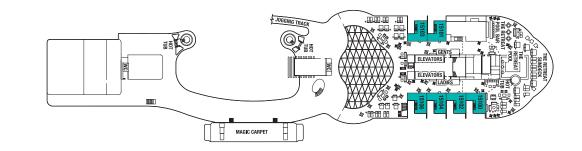
Celebrity EDGE

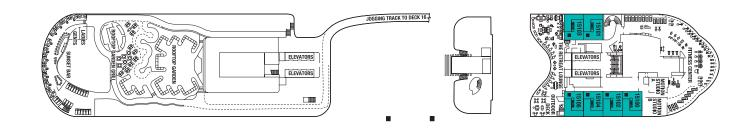
44

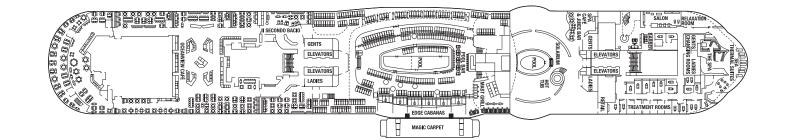
CELEBRITY EDGE® SERIES DECK PLANS

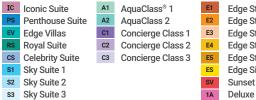
Celebrity ApexSM, Celebrity BeyondSM, Celebrity Edge[®]

The deck plan below is based on Celebrity Edge. For all of the most up-to-date deck plans, visit us at celebrity.com/deckplans.









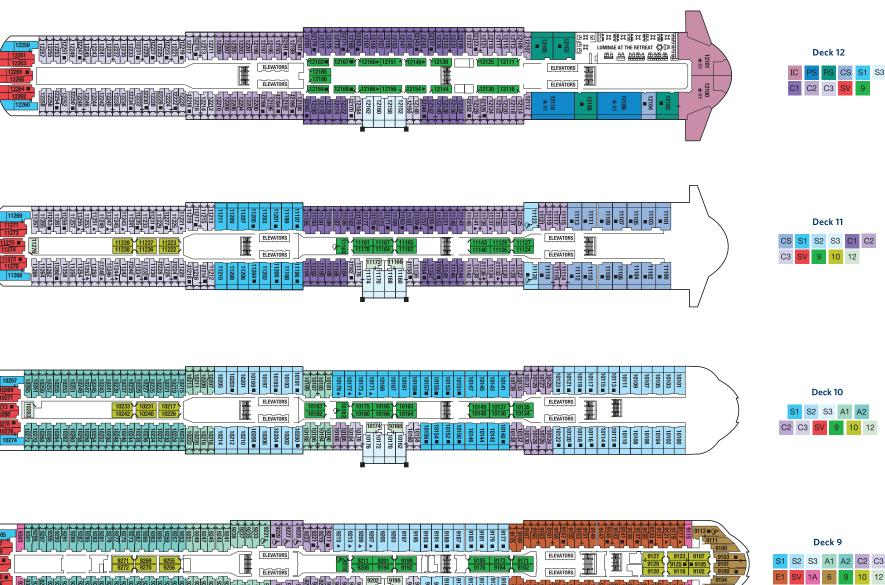
E1 Edge Stateroom w/ Infinite VerandaSM 1 E2 Edge Stateroom w/ Infinite Veranda 2 C1 Concierge Class 1 E3 Edge Stateroom w/ Infinite Veranda 3 C2 Concierge Class 2 E4 Edge Stateroom w/ Infinite Veranda 4 C3 Concierge Class 3 E5 Edge Stateroom w/ Infinite Veranda 5 Edge Single Stateroom w/ Infinite Veranda sv Sunset Veranda Stateroom 1A Deluxe Ocean View Stateroom w/ Veranda 1A 1B Deluxe Ocean View Stateroom w/ Veranda 1B

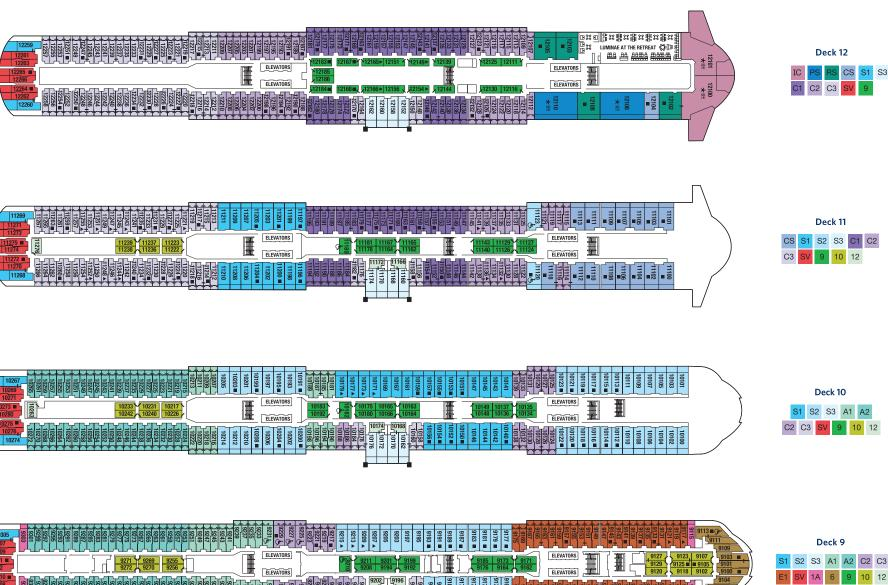
- PO Panoramic Ocean View Stateroom 🔲 Quad Double Sofa 6 Deluxe Ocean View Stateroom 06 ▲ Triple - Single Sofa
- 7 Ocean View Stateroom 07
- 8 Ocean View Stateroom 08
- 9 Deluxe Inside Stateroom 09 10 Deluxe Inside Stateroom 10
- 11 Deluxe Inside Stateroom 11
- 12 Inside Stateroom 12
- - * Occupancy Six
 - Connecting Staterooms
 - Inside Stateroom Door Location
 - 👆 Wheelchair Accessible Stateroom Featuring Roll-in Shower

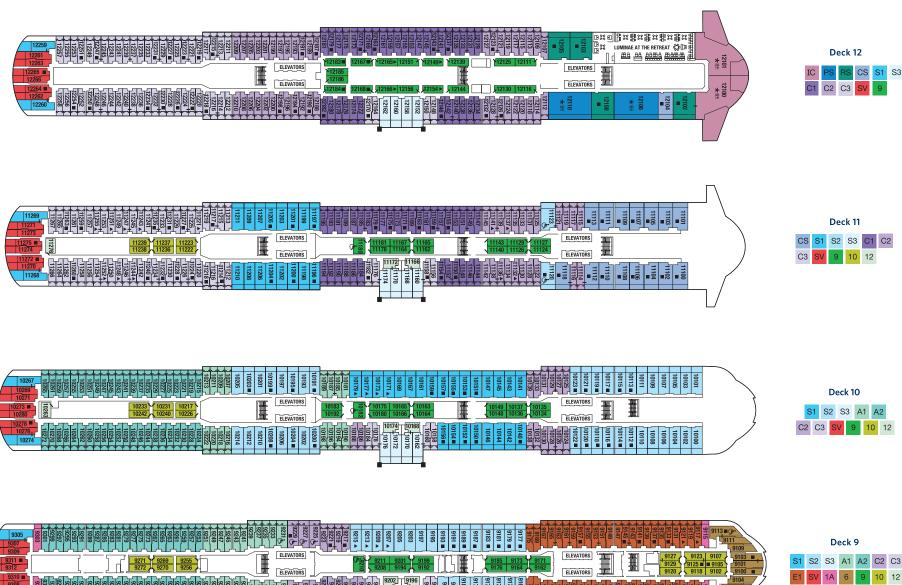


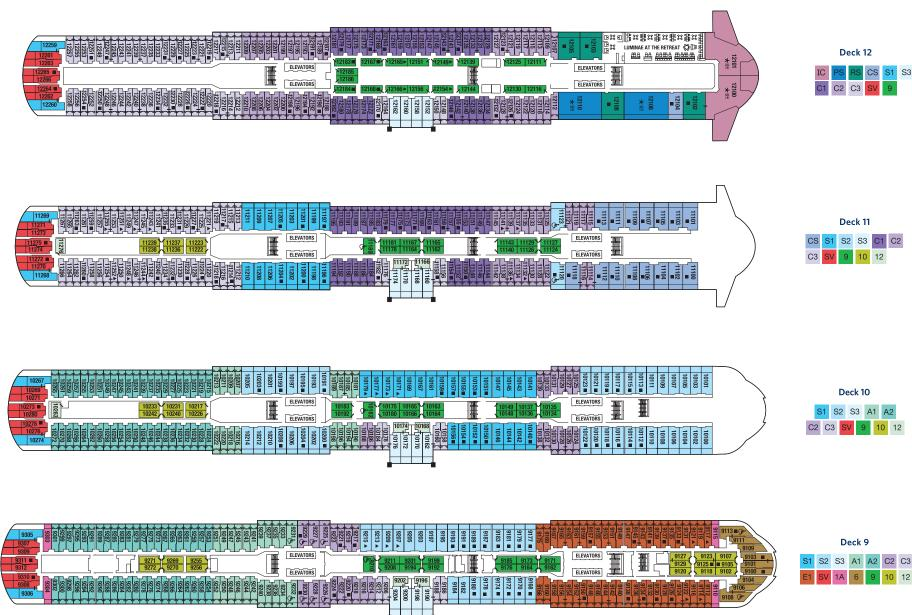
Deck 16

Deck 15



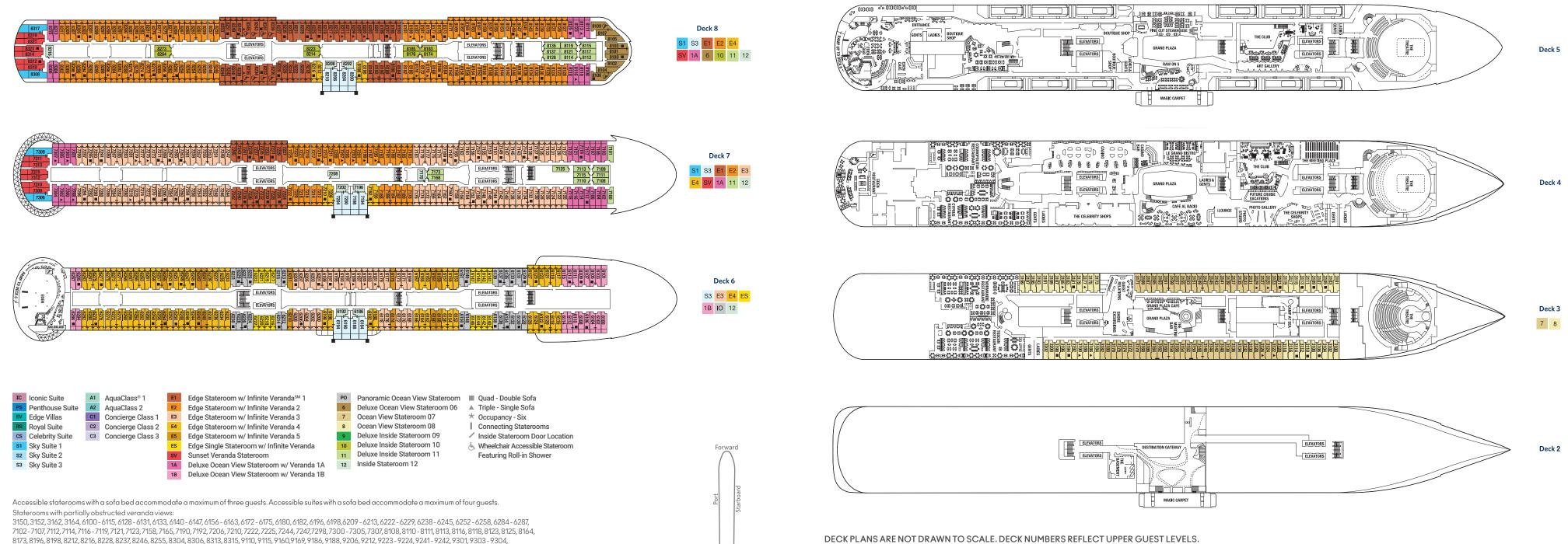






DECK PLANS ARE NOT DRAWN TO SCALE. DECK NUMBERS REFLECT UPPER GUEST LEVELS.

For an interactive deck plan experience, 360° virtual tours of stateroom categories, and the most up-to-date deck plans, visit celebrity.com/deckplans.



10100 - 10101, 10132 - 10133, 10158, 10160, 10178, 10184, 10189, 10198, 10215, 10224, 11122, 11125, 11156, 11158, 11176, 11182, 11194 - 11195, and 11220 - 11221.

This deck plan is based on Celebrity Edge. For an interactive deck plan experience, 360° virtual tours of stateroom categories, and the most up-to-date deck plans, visit celebrity.com/deckplans.

CELEBRITY EDGE® | APEXSM SUITES









IC ICONIC SUITE 1,892 sq. ft. veranda 689 sa. ft.

EV EDGE VILLAS 739 sq. ft.

veranda 211sq. ft.

- The largest suite in our fleet
- Positioned high on top of the ship above the bridge, with sweeping panoramic views from front to back
- Two bedrooms and two full baths
- Celebrity eXhale[™] bedding featuring a luxurious king-size Cashmere Mattress
- Dual sinks and separate full shower and whirlpool tub
- Private butler's pantry
- Expansive outdoor space with private hot tub and covered, double daybed
- Surround sound system with 65" smart TV
- Two-story luxury residences that seamlessly blend indoor and outdoor living
- Private terrace with three-foot-deep plunge pool and inviting lounge furniture
- Direct access to The Retreat®
- Surround sound system with 55" smart TV
- One bedroom and two full baths
- Celebrity eXhale® bedding featuring a luxurious king-size Cashmere Mattress
- Marble master bath with whirlpool tub
- Double washbasins
- PENTHOUSE SUITE 1,378 sq. ft. • Surround sound entertainment system with 65" smart TV veranda 197 sq. ft.
 - Two bedrooms and full second bath
 - Celebrity eXhale® bedding featuring a luxurious king-size Cashmere Mattress
 - Walk-in closets
 - Master bath includes whirlpool tub with a view













ROYAL SUITE 687 sq. ft. veranda 72 sq. ft.

- Floor-to-ceiling sliding glass veranda door and window for maximum views
- Celebrity eXhale[®] bedding featuring a luxurious king-size Cashmere Mattress
- Walk-in closet
- Expansive open design walk-in shower
- Whirlpool soaking tub
- 55" smart TV



- Surround sound entertainment system with 50" smart TV
- Veranda with lounge seating
- Celebrity eXhale[®] bedding featuring a luxurious king-size Cashmere Mattress
- Mini-fridge
- Split bathroom with dual access
- Tub with shower and sink compartment with direct access from the bedroom
- The two compartments have a connecting door, to accommodate dual use



SKY SUITE 319 sq. ft. S2 veranda 163 sq. ft. **S**3

- Celebrity eXhale[®] bedding featuring a luxurious king-size Cashmere Mattress
- Veranda with lounge seating
- Mini-fridge

CONNECTING STATEROOMS: If you're traveling with your family and/or friends, you should consider our convenient adjoining staterooms.

Furniture configuration shown may vary in staterooms. All measurements are approximate.

* & Some suites and staterooms are accessible for wheelchair users and other quests with disabilities. They include roll-in showers, grab bars, and other accessible features. Please see the specific ship deck plans for the locations of all wheelchair accessible suites. For more details, visit celebrity.com/accessiblestaterooms.







A1 * AQUACLASS® STATEROOM WITH INFINITE VERANDASM 202 sq. ft. veranda 42 sq. ft.

C1 CONCIERGE CLASS STATEROOM WITH INFINITE VERANDA 202 sq. ft. veranda 42 sq. ft.

EDGE STATEROOM WITH INFINITE VERANDA
202 sq. ft. veranda 42 sq. ft.

E3

sv

EDGE SINGLE STATEROOM WITH INFINITE VERANDA 142 sq. ft. veranda 42 sq. ft.

SUNSET VERANDA STATEROOM 228 sq. ft. veranda 89 sq. ft. SUNSET VERANDA LOCATED AFT OF SHIP.













1A DELUXE OCEAN VIEW STATEROOM WITH VERANDA
1B 202 sq. ft. veranda 40 sq. ft.



PO PANORAMIC OCEAN VIEW STATEROOM 212 sq. ft.

⁶ * DELUXE OCEAN VIEW STATEROOM 238 sq. ft.







12 INSIDE STATEROOM 181 sq. ft.



CONNECTING STATEROOMS: If you're traveling with your family and/or friends, you should consider our convenient adjoining staterooms.

Furniture configuration shown may vary in staterooms. All measurements are approximate.

* & Some suites and staterooms are accessible for wheelchair users and other guests with disabilities. They include roll-in showers, grab bars, and other accessible features. Please see the specific ship deck plans for the locations of all wheelchair accessible suites. **For more details, visit celebrity.com/accessiblestaterooms.**

FOR THE MOST UP-TO-DATE SUITES AND STATEROOMS, VISIT CELEBRITY.COM

THISIS



CELEBRITY BEYONDsm OUR NEWEST EDGE[®] SERIES SHIP ISCOMINGSOON